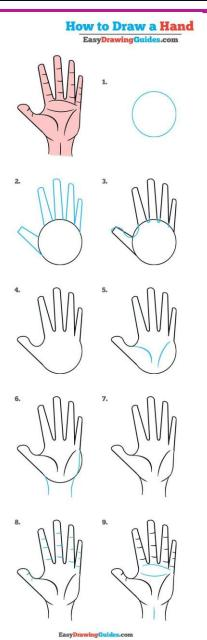
Year 8 Art Knowledge Organiser – OUR HANDS



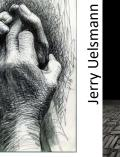
as a tool to creating correct proportions. mark making

Grid drawing

The Grid method has been

used by artists for centuries

Henry Moore





Artists



Leonardo Da Vinci

sate McDowell



Key definitions


Media/Medium – The material sand tools used by an artist to create a piece of art.

Technique – The way an artist uses tools and materials to create a piece of art.

Composition – where you place objects on your page.

Rule of thirds

The rule of thirds says that you should position the most important elements in your scene along these lines, or at the points where they intersect.



Doing so will add balance and interest to your image.



Year 8 Art Knowledge Organiser – FOOD GLORIOUS FOOD!

Coloured pencil techniques Artists Wayne Thiebaud CROSS HATCHING STIPPLING HATCHING overlapping linear lines, pense clusters of dois closer the lines together, the shade an area whereas in various directions . spaced but dots inclicate Ron Magnes 10100 Boffoli Georgina Luck **Terry Romero Paul** HEINZ Christopher BEAN LAYERING SCRI BELING BURNISHING Random lines in Varied The simplest apploach to wiending rolors tagennet by layening Adding white, light coor, pressure can create or biending pencil on ighter or danker values top of multiple layers of one coor directly over the other use light pressure and apply each caors with heard pressure Sarah Zin To make your artwork more realistic you should try to Graha use different marks to show textures and surfaces. You can do this by changing the direction, length and ah pressure of your marks. Monochromatic **Colour vocabulary Depth of field** (variations of one colour) The distance between the nearest and **PRIMARY COLOURS** are the 3 the furthest objects giving a focused main colours. They cannot be made by any other colours. image. SECONDARY COLOURS are Shallow made by mixing 2 primaries depth of field 20066666714 together. Lines/dots (small area in **TERTIARY COLOURS** are made focus) Tints and shades by mixing a primary and secondary colour together. TINT **COMPLIMENTARY COLOURS** are Deep depth opposite each other on the of field SHADE colour wheel. (larger area HARMONIOUS COLOURS are in focus) next to each other on the colour TONE wheel.

mark making

đ

vpes