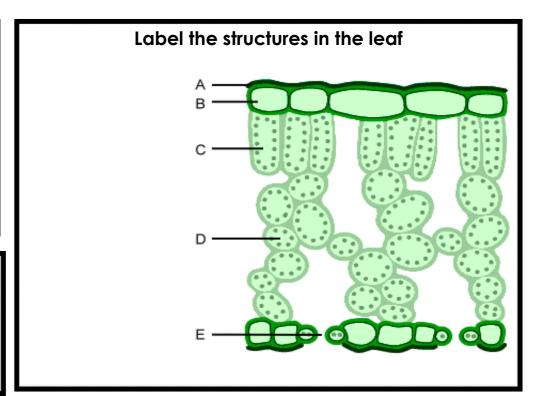
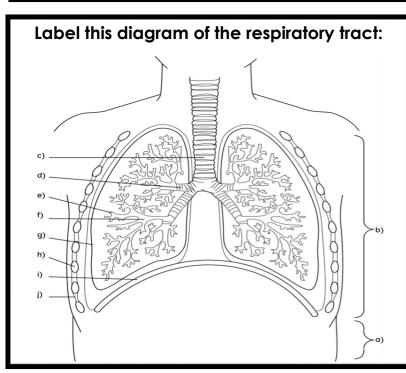


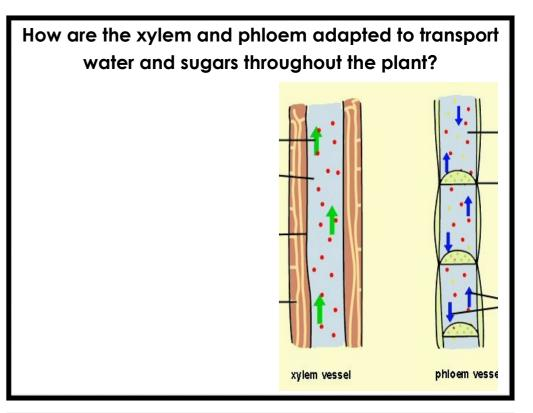
Why do plants have fewer stomata on the upper side of their leaves?

B4 Organisation and Transport Revision





Blood Vessels	Artery	Vein	Capillary
Diagram			
Function			
Blood pressure is			
Adaptations			



Describe	the	stages	on	inha	lation
----------	-----	--------	----	------	--------

1)

2)

[3]

4)

What are the functions of:

Red blood cells—

White blood cells—

Plasma—

Platelets—

What are the functions of the following cells in a leaf?

Palisade cells—

Epidermis—

Waxy Cuticle—